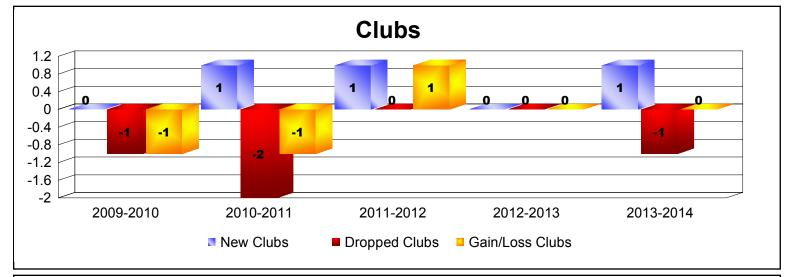
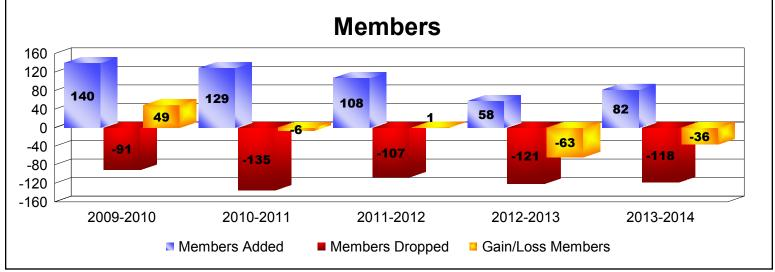
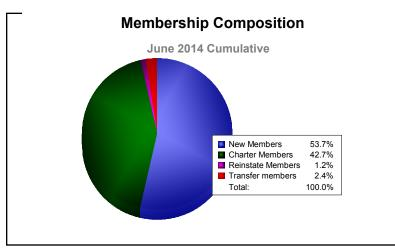
District 109 A

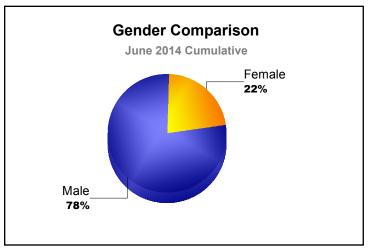
As of June 2014 Cumulative

Year	New Clubs	Dropped Clubs	Gain/ Loss Clubs	New Members	Charter Members	Reinstate Members	Transfer Members	Total Member Added	Total Members Dropped	Gain/ Loss Members
2009-2010	0	-1	-1	135	0	2	3	140	-91	49
2010-2011	1	-2	-1	85	38	2	4	129	-135	-6
2011-2012	1	0	1	77	25	2	4	108	-107	1
2012-2013	0	0	0	52	0	5	1	58	-121	-63
2013-2014	1	-1	0	44	35	1	2	82	-118	-36
Average	1	-1	0	79	20	2	3	103	-114	-11









MBR0065 Page 1 of 1 9/2/2014 12:29:44PM